F1FR56-300 Series **Quick Response Sprinklers**

K-factor 5.6 (80)



Features

- Standard coverage quick-response sprinklers
- 300 psi (20.7 bar) rated
- Upright, pendent, and horizontal sidewall deflectors
- Low profile, compact design
- Available in a wide variety of finishes

Product Description

Reliable Model F1FR56-300 series sprinklers are 300 psi (20.7 bar) rated, quick-response standard spray automatic fire sprinklers utilizing a sensitive 3.0 mm glass bulb thermal element.

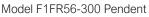
Pendent and horizontal sidewall sprinklers may be installed exposed or surface mounted using escutcheons such as the Reliable Models B, C, or HB (reference Technical Bulletin 204). When installed recessed or concealed, Model F1FR56-300 series sprinklers are specifically listed with and may only be installed with listed Reliable recessed escutcheons and cover plates. Refer to the technical information on the following pages for specific listings for recessed and concealed installations and refer to Figures 6 and 7 for dimensional information.

When fitted with an approved water shield, these sprinklers may considered intermediate sprinklers for use in racks, below grated walkways, and other areas where intermediate level sprinklers are required.

Table A provides a summary of the approvals and availability of specific Model F1 series sprinkler configurations. Additional technical information for each sprinkler model is provided on the following pages.

Important! Reliable fire sprinklers must be handled, stored, and installed in accordance with the guidelines in Caution Sheet 310 and this bulletin. Failure to follow these instructions may result in unintended operation or nonoperation of the fire protection system.







Model F1FR56-300 Upright



Model F1FR56-300 Horizontal Sidewall

Note: Not all versions of the product are shown.

Note: This bulletin may contain information on New and Legacy sprinklers that reflects a dimensional change only. Sprinkler Identification Number (SIN), application, performance, and listings/ approval are not otherwise affected. Sprinklers with New frames will include the suffix "N" in the order.

F1FR56-300 Se	Table A				
Sprinkler Model	K-Factor gpm/psi ^{1/2} (Ipm/bar ^{1/2})	Orientation	Listings & Approvals	Max. Working Pressure psi (bar)	Sprinkler Identification Number (SIN)
F1FR56-300	5.6 (80)	Upright	cULus	300 (20.7)	RA2625
		Pendent			RA2614
		Concealed Pendent			RA2614
		Horizontal Sidewall			RA2634
		Concealed Sidewall			RA2634

Model F1FR56-300 Upright Sprinkler

Technical Specifications Style: Upright Threads: 1/2" NPT or ISO 7-R1/2 Nominal K-Factor: 5.6 (80 metric) Max. Working Pressure: 300 psi (20.7 bar)

Material Specifications

Thermal Sensor: 3 mm Glass Bulb Sprinkler Frame: Brass Alloy Cap: Bronze Alloy Sealing Washer: Nickel with PTFE Load Screw: Copper Alloy Deflector: Brass Alloy

Sprinkler Finishes (See Table B)

Sensitivity Quick response

Temperature Ratings

135°F (57°C) 155°F (68°C) 175°F (79°C) 200°F (93°C) 286°F (141°Ć)

Guards & Shields (New Frames)

F-1 Guard F-3 Guard with Shield

Guards and Shields (Legacy Frames)

C-3 Guard with Shield D-1 Guard D-3 Guard with Shield

Sprinkler Wrench

Model W2 Model W14 (new frame with guard installed) Model W13 (legacy frame with guard installed)

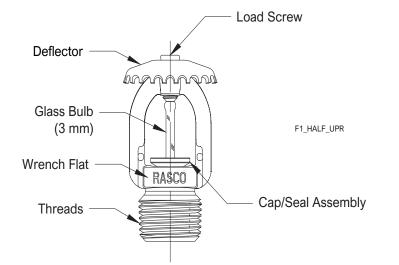
Listings and Approvals

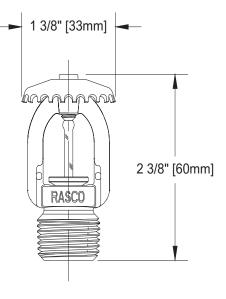
cULus

Model F1FR56-300 Upright Sprinkler Components and Dimensions

Figure 1

SIN RA2625







Model F1FR56-300 Pendent Sprinkler **SIN RA2614 Technical Specifications Recessed Escutcheons** Style: Model F1 Pendent Model F2 **Recessed Pendent** Model FP **Concealed Pendent Cover Plate** Threads: 1/2" NPT or ISO 7-R1/2 Model CCP Nominal K-Factor: 5.6 (80 metric) Max. Working Pressure: 300 psi (20.7 bar) Guards & Shields (New Frames)(2) **Material Specifications** F-1 Guard Thermal Sensor: 3 mm Glass Bulb F-8 Guard with Shield Sprinkler Frame: Brass Alloy S-1 Shield Cap: Bronze Alloy Guards and Shields (Legacy Frames)⁽²⁾ Sealing Washer: Nickel with PTFE D-1 Guard Load Screw: Copper Alloy D-5 Guard with Shield Deflector: Brass Alloy S-1 Shield **Sprinkler Finishes** Sprinkler Wrenches (See Table B) Model W2 (non-recessed) Sensitivity Model W4 (recessed or concealed) Quick response Model W14 (new frame with guard installed) Temperature Ratings⁽¹⁾ Model W13 (legacy frame with guard 135°F (57°C) installed) 155°F (68°C) 175°F (79°C) Listings and Approvals 200°F (93°C) cULus Listed 286°F (141°C) Notes:

- 1. 286°F (141°C) temperature rated sprinkler not listed for recessed or concealed use.
- Not suitable for recessed or concealed pendent installation. 2.

Glass Bulb (3 mm)

Deflector

Model F1FR56-300 Pendent Sprinkler Components and Dimensions

3 1/4" [83mm] Threads £¥\$CO. F1FR_HALF_PEND_INT CO\$¥¥ Wrench Flat

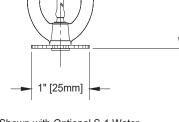
Cap/Seal Assembly

Load Screw

Note: Please refer to Figure 4 for recessed and concealed installation.



2 1/4" [57mm]



Shown with Optional S-1 Water Shield (Ordered Separately)

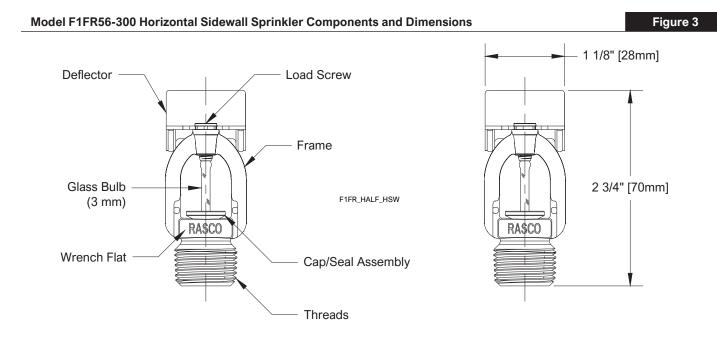
Figure 2

Model F1FR56-300 Horizontal Sidewall Sprinkler

Technical Specifications Temperature Ratings Style: 135°F (57°C) Horizontal Sidewall 155°F (68°C) Recessed Horizontal Sidewall 175°F (79°C) Concealed Horizontal Sidewall (1) 200°F (93°C) 286°F (141°Ć)(2) Threads: 1/2" NPT or ISO 7-R1/2 Nominal K-Factor: 5.6 (80 metric) **Recessed Escutcheons** Max. Working Pressure: 300 psi (20.7 bar) Model F1 Material Specifications Model F2 Thermal Sensor: 3 mm Glass Bulb Model FP Sprinkler Frame: Brass Alloy Cap: Bronze Alloy **Cover Plates** Sealing Washer: Nickel with PTFE Model SWC Load Screw: Copper Alloy Guards & Shields (New Frames)(3) Deflector: Brass Alloy F-7 Guard **Sprinkler Finishes** Guards & Shields (Legacy Frames)(3) (See Table B) D-1 Guard Sensitivity Sprinkler Wrenches Quick response Model W2 (non-recessed) Model W4 (recessed or concealed) Model W14 (new frame with guard installed) Model W13 (legacy frame with guard installed) Listings and Approvals cULus Listed(4)

Notes:

- 1. Concealed horizontal sidewall (SWC) available in 135°F (57°C) and 155°F (68°C) temperature ratings ONLY.
- 2. 286°F (141°C) temperature rated sprinkler not listed for recessed or concealed use.
- 3. Not suitable for recessed or concealed horizontal sidewall installations.
- 4. cULus Listed for light and ordinary hazards only.

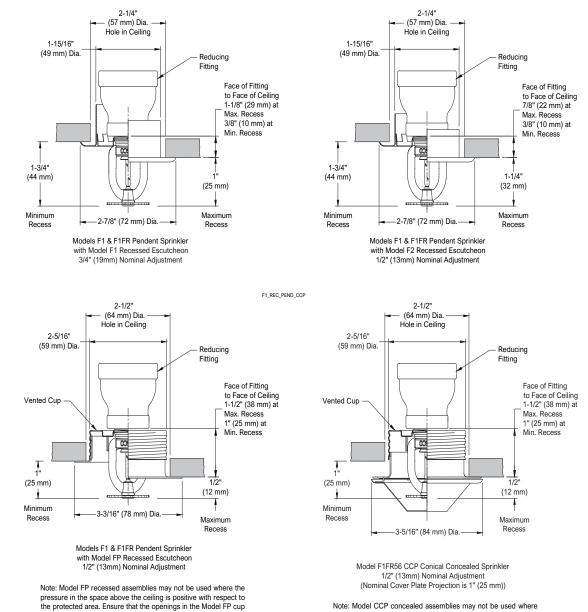


Note: Please refer to Figure 5 for recessed installation.



SIN RA2634

Recessed and Concealed Installation: Pendent Sprinklers



Note: Model CCP concealed assemblies may not be used where the pressure in the space above the ceiling is positive with respect to the protected area. Ensure that the openings in the Model CCP cup are unobstructed following installation.



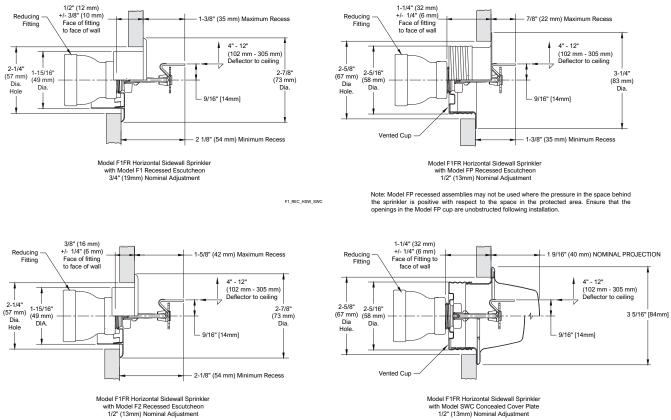
are unobstructed following installation.



FP Recessed Escutcheon





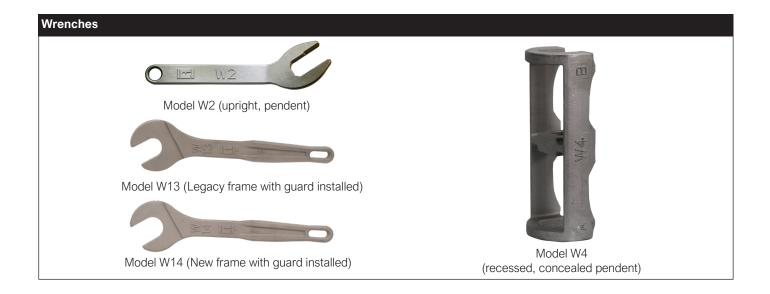


Note: Model SWC concealed assemblies may not be used where the pressure in the space behind the sprinkler is positive with respect to the space in the protected area. Ensure that the openings in the Model SWC cup are unobstructed following installation.









.. . .

Finishes ⁽¹⁾					Table B
	Standard Finishes		Special Application Finishes		
Sprinkler	F1, F2 and FP ⁽²⁾	CCP & SWC	Sprinkler	F1, F2 and FP ⁽²⁾	CCP & SWC
	Escutcheons	Cover Plates ⁽²⁾		Escutcheons	Cover Plates ⁽²⁾
Bronze	Brass	Chrome	Electroless Nickel PTFE ⁽³⁾	Bright Brass	Bright Brass
Chrome	Chrome	White Paint	Bright Brass ⁽⁴⁾	Satin Chrome	Satin Chrome
White Polyester ⁽³⁾	White Polyester		Satin Chrome	Custom Color	Custom Color Paint
				Polyester	
			Custom Color Polyester ⁽³⁾		

Notes:

Paint or any other coating applied over the factory finish will void all approvals and warranties. 1.

Model FP escutcheons, Model CCP sprinklers, and Model SWC sprinklers utilize a galvanized steel cup with a finished trim ring or cover plate. 2

3. cULus Listed as corrosion resistant.

4 For 200°F (93°C) maximum temperature rated sprinklers only.

Installation

Model F1FR Series sprinklers must be installed in accordance with NFPA13 and the requirements of all applicable authorities having jurisdiction. Model F1FR56-300 Series sprinklers must be installed with the Reliable sprinkler installation wrench identified in this Bulletin. Any other wrench may damage the sprinkler. The Models W2 and W4 wrenches have two sets of jaws. Use the smallest set of jaws that fit on the wrench flats of the sprinkler. A leak tight sprinkler joint can be obtained with a torque of 8 to 18 lb-ft (11 to 24 N·m). Do not tighten sprinklers over the maximum recommended installation torque. Exceeding the maximum recommended installation torque may cause leakage or impairment of the sprinkler.

Glass bulb sprinklers have orange bulb protectors or protective caps to minimize bulb damage during shipping, handling and installation. Reliable sprinkler installation wrenches are designed to install sprinklers with bulb protectors in place. Remove the bulb protector at the time when the sprinkler system is placed in service for fire protection. Removal of the bulb protector before this time may leave the bulb vulnerable to damage. Remove bulb protectors by undoing the clasp by hand. Do not use tools to remove bulb protectors.

Maintenance

Reliable Model F1FR56-300 series sprinklers should be inspected and the sprinkler system maintained in accordance with NFPA 25, as well as the requirements of any Authorities Having Jurisdiction.

Prior to installation, sprinklers should remain in the original cartons and packaging until used. This will minimize the potential for damage to sprinklers that could cause improper operation or non-operation.

Do not clean sprinklers with soap and water, ammonia liquid or any other cleaning fluids. Remove dust by gentle vacuuming without touching the sprinkler.

Replace any sprinkler which has been painted (other than factory applied). A stock of spare sprinklers should be maintained to allow quick replacement of damaged or operated sprinklers. Failure to properly maintain sprinklers may result in inadvertent operation or non-operation during a fire event.



Guarantee

For the guarantee, terms, and conditions, visit www. reliablesprinkler.com.

Ordering Information

Specify the following when ordering:

Model

• F1FR56-300

Deflector/Orientation

- Upright
- Pendent
- CCP Concealed Pendent
- Horizontal Sidewall
- SWC Concealed Horizontal Sidewall

Temperature Rating

• See sprinkler technical specifications

Sprinkler Finish

• See Table B

Recessed Escutcheon*

- F1
- F2
- FP

Escutcheon Finish

• See Table B

CCP or SWC Cover Plate Temperature Rating

- 135°F (57°C) [For use with 135°F (57°C) and 155°F (68°C) sprinklers.]
- 165°F (74°C) [For use with 175°F (79°C) and 200°F (93°C) sprinklers.]

CCP or SWC Cover Plate Finish

• See Table B

Sprinkler Wrench

- Model W2 (upright, non-recessed pendent)
- Model W4 (recessed & concealed pendent)
- Model W14 (new frame with guard installed)
- Model W13 (legacy frame with guard installed)

*Note: 286°F (141°C) sprinklers are not listed to be used recessed or concealed.

